CONC/RD BRENTWOOD

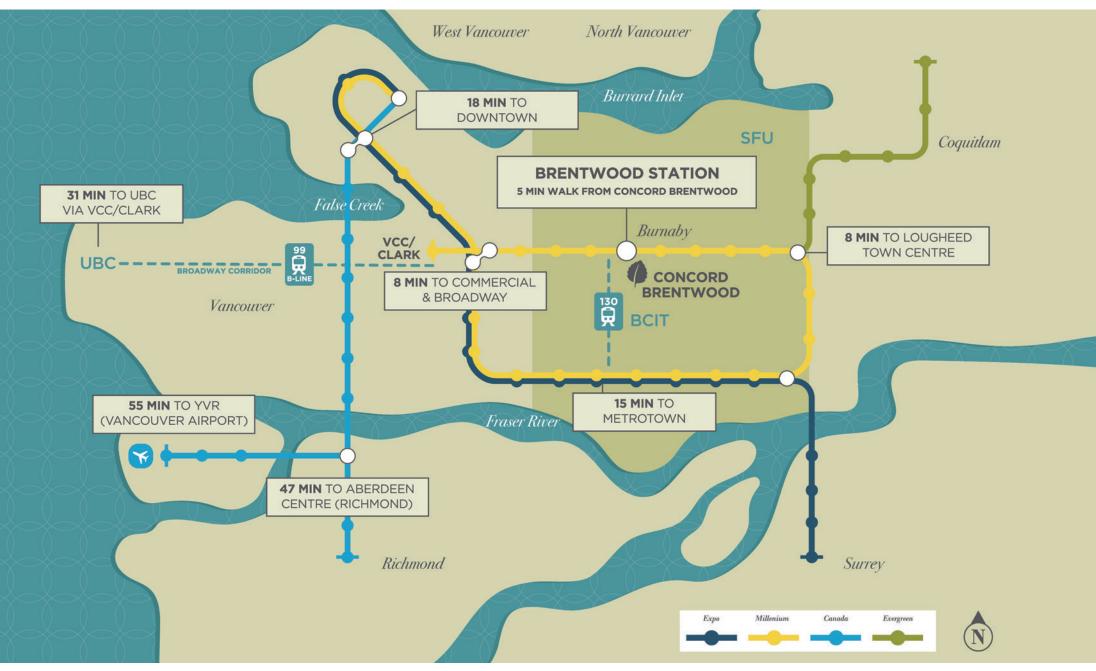
HILLSIDE WEST

(PHASE 1A)

PACIFIC

THE DEVELOPER RESERVEST THE RIGHT TO MAKE MODIFICATIONS AND CHANGES TO FEATURES AND FINISHES, BRANDS, MATERIALS, BUILDING AND LANDSCAPE DESIGN, SPECIFICATIONS, CEILING HEIGHTS, MAKE MODIFICATIONS AND CHANGES TO FEATURES AND FINISHES, BRANDS, MATERIALS, BUILDING AND LANDSCAPE DESIGN, SPECIFICATIONS, CEILING HEIGHTS, MURBER OF LINTS, FLOORING PATTERNS AND FLOORS AND COMMONWALLS, AND HINSHES, BRANDS, MATERIALS, BUILDING AND LANDSCAPE DESIGN, SPECIFICATIONS, CEILING HEIGHTS, AND FLOOR PLATE ONTO AND COMMONWALLS, AND THE AUSTREMENTS FOR EXTERIOR BALCONIES AND FLOOR PLATE ONTO AND COMPONING PATTERNS AND FLOOR PLATE ONTO THE ABOVE FLOOR PLANIES AND FLOOR PLATE ONTO AND COMPONING PATTERNS AND FLOOR PLATE ONTO AND CONTROL AND CONTRO

GREATER VANCOUVER'S MOST CENTRAL LOCATION




YOUR NEIGHBOURHOOD



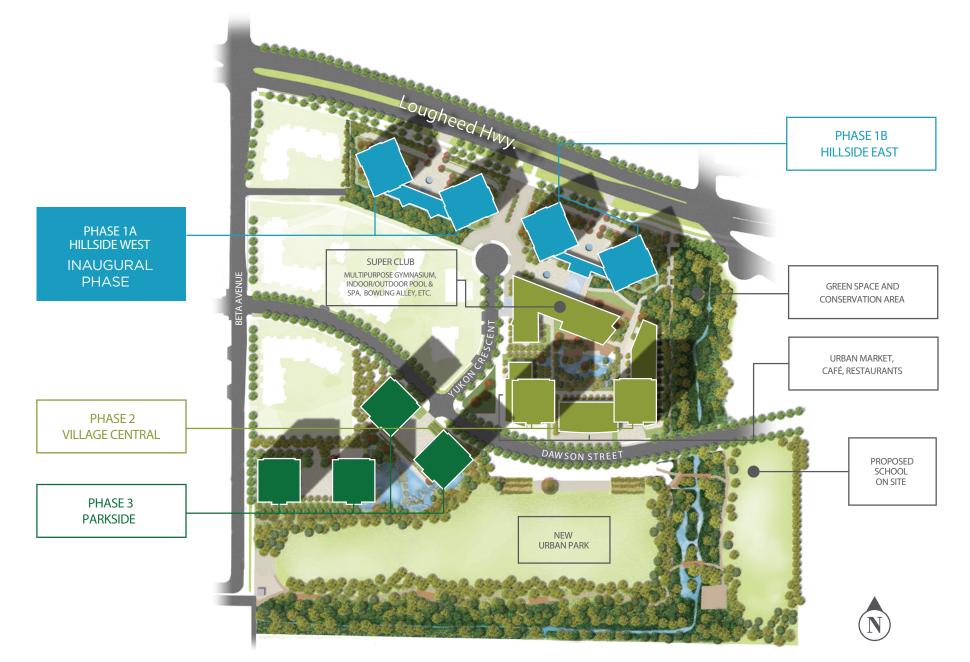
THE DEVELOPER RESERVES THE RIGHT TO MAKE MODIFICATIONS AND CHANGES TO FEATURES AND FINISHES, BRANDS, MATERIALS, BUILDING AND LANDSCAPE DESIGN, SPECIFICATIONS, CEILING HEIGHTS, NUMBER OF FLOORS, NUMBER OF UNITS, FLOORING PATTERNS AND FLOOR PLANS WITHOUT NOTIFICATION. APPROXIMATE SUITE SIZES ARE COMPUTED FROM THE OUTSIDE FACE OF CORRIDOR AND COMMON WALLS, AND THE CENTERIDOR BALDACENTTO OTHER STRATALOTS. APPROXIMATE MEASUREMENTS FOR EXTERIOR BALCONIES AND TERROR B

ANOTHER VISIONARY MASTERPLAN BY CONCORD PACIFIC



THE DEVELOPER RESERVES THE RIGHT TO MAKE MODIFICATIONS AND CHANGES TO FEATURES AND FINISES, BRANDS, MATERIALS, BUILDING AND LANDSCAPE DESIGN, SPECIFICATIONS, CEILING HEIGHTS, MURDER OF LOORS, NUMBER OF UNITS, FLOORING PATTERNS AND FLOOR PLANS WITHE SUTS ARE COMPUTED FROM THE OUTSIDE FACE OF EXTERIOR WALLS, THE OUTSIDE FACE OF CORRIDOR AND COMMON WALLS, AND THE CENTERLING BALCADE OF EXTERIOR BALCONES AND FOR SATE COMPUTED FROM THE OUTSIDE FACE OF EXTERIOR WALLS, AND THE CENTERLING BEGING PATTERNS AND FLOOR PLANS WITHE OUTSIDE FACE OF CORRIDOR AND COMMON WALLS, AND THE CENTERLING BALCADE OF EXTERIOR BALCONES ARE COMPUTED FROM THE OUTSIDE FACE OF EXTERIOR WALLS, AND THE CENTERLING BALCADE OF EXTERIOR WALLS, AND THE CONTROL FOR AND/OR BESIDE FACE OF EXTERIOR WALLS, AND THE CONTROL FOR AND/OR BESIDE FACE OF EXTERIOR WALLS, AND THE CONTROL FOR AND/OR BESIDE FACE OF EXTERIOR WALLS, AND THE CONTROL FOR AND/OR BESIDE FACE OF EXTERIOR WALLS, AND THE CONTROL FOR AND/OR BESIDE FACE OF EXTERIOR WALLS, AND THE CONTROL FOR AND/OR BESIDE FACE OF EXTERIOR WALLS, AND THE CONTROL FOR AND/OR BESIDE FACE OF EXTERIOR WALLS, AND THE CONTROL FOR AND/OR BESIDE FACE OF EXTERIOR WALLS, AND THE CONTROL FOR AND/OR BESIDE FACE OF EXTERIOR WALLS, AND THE CONTROL FOR AND/OR BESIDE FACE OF EXTERNOR AND/OR AND/OR AND/OR AND/OR AND/OR AND/OR AND/OR BESIDE FACE OF EXTERNOR AND/OR AND/OR

COMMUNITY MASTERPLAN



THE DEVELOPER RESERVES THE RIGHT TO MAKE MODIFICATIONS AND CHANGES TO FEATURES AND FINISHES, BRANDS, MATERIALS, BUILDING AND LANDSCAPE DESIGN, SPECIFICATIONS, CEILING HEIGHTS, NUMBER OF FLOORS, NUMBER OF UNITS, FLOORING PATTERNS AND FLOOR PLANS WITHOUT NOTIFICATION. APPROXIMATE SUITE SIZES ARE COMPUTED FROM THE OUTSIDE FACE OF CORRIDOR AND COMMON WALLS, AND THE CENTERIDOR BALDACENTTO OTHER STRATALOTS. APPROXIMATE MEASUREMENTS FOR EXTERIOR BALCONIES AND TERROR B

LARGEST PARK-SIDE COMMUNITY IN BURNABY



THE DEVELOPER RESERVES THE RIGHT TO MAKE MODIFICATIONS AND CHANGES TO FEATURES AND FINISHES, BRANDS, MATERIALS, BUILDING AND LANDSCAPE DESIGN, SPECIFICATIONS, CEILING HEIGHTS, NUMBER OF UNITS, FLOORING PATTERNS AND FINISHES, BRANDS, MATERIALS, BUILDING AND LANDSCAPE DESIGN, SPECIFICATIONS, CEILING HEIGHTS, NUMBER OF UNITS, FLOORING PATTERNS AND FLOORS, NUMBER OF UNITS, FLOORING PATTERNS AND FORSTERIOR BALLS, AND FINISHES, BRANDS, MATERIALS, BUILDING AND LANDSCAPE DESIGN, SPECIFICATIONS, CEILING HEIGHTS, NUMBER OF UNITS, FLOORING PATTERNS AND FLOORS, NUMBER OF UNITS, FLOORING PATTERNS AND FLOOR PLANE OF PARAPETS. ANY FLOORING PATTERNS AND FLOOR PLANE OF PARAPETS. ANY FLOORING PATTERNS HOW NON THE USED OF EXTERIOR WALLS, AND FINISHES, BRANDS, MATERIALS, BUILDING COMPOUND AND/OR BESIGN SPECIFICATION INSTALLED. THE SAME SUITE TYPE MAY VARY FROM FLOOR PLANE ONE NOT HOUR AND/OR BESIGN SPECIFICATION INSTALLED. THE SAME SUITE TYPE MAY VARY BY FLOOR IN DRAWN WARY BY FLOOR NUMDOW FLOOR PLATE ORIENTATION. THE ABOVE FLOOR PLANE SAMPLE UNIDOW PLANES, STRUE TYPE MAY VARY BY FLOOR, WINDOW GLAZING. THERAGE AREA ON PLANE SAMPLE UNIDOW PLANES, SAMPLE UNIDOW PLANES, SAMPLE UNIDOW SYSTEMS AND REDUCE WINDOW GLAZING. TERRACE AREAS MAY INCLUDE PLANES, SAMPLE CATHE ARCHITEST TANE AND AND CONTON HEAST AND FURCHASE ARE COMPACET AND DO NOT THE PROJECT AND DO NOT THE CABLE DESCLOSURES STATEMENT NACH CLASE EDISCLOSURES STATEMENT AND PRECHABER CONTRACE THESS AND FURCHES AND FURCHES









THE DEVELOPER RESERVES THE RIGHT TO MAKE MODIFICATIONS AND CHANGES TO FEATURES AND FINISHES, BRANDS, MATERIALS, BUILDING AND LANDSCAPE DESIGN, SPECIFICATIONS, CEILING HEIGHTS, NUMBER OF UNITS, FLOORING PATTERNS AND FINISHES, BRANDS, MATERIALS, BUILDING AND LANDSCAPE DESIGN, SPECIFICATIONS, CEILING HEIGHTS, NUMBER OF UNITS, FLOORING PATTERNS AND FINISHES, BRANDS, MATERIALS, BUILDING AND LANDSCAPE DESIGN, SPECIFICATIONS, CEILING HEIGHTS, NUMBER OF UNITS, FLOORING PATTERNS AND FINISHES, BRANDS, MATERIALS, BUILDING COMPUTED FROM THE OUTSIDE FACE OF CORRIDOR AND COMMON WALLS, AND FINISHES, BRANDS, MATERIALS, BUILDING FACE OF EXTERIOR WALLS, AND FINISHES, BRANDS, MATERIALS, BUILDING FACE OF EXTERIOR WALLS, AND FINISHES, BRANDS, MATERIALS, BUILDING COMPUTED FROM THE OUTSIDE FACE OF EXTERIOR WALLS, AND FINISHES, BRANDS, MATERIALS, BUILDING COMPUTED FROM THE OUTSIDE FACE OF EXTERIOR WALLS, AND FINISHES, BRANDS, MATERIALS, BUILDING COMPUTED FROM THE OUTSIDE FACE OF EXTERIOR WALLS, AND FINISHES, BATE TOPE MAY VARY FROM FLOOR PLATE ORIENTATION. THE ABOVE FLOOR PLANIE SA SAMPLE WINDOW OR LOAR PLANE SAMPLE AND MULLS, AND FINISHES, BRANDS, WATER WARY Y FLOOR IN ANY VARY BY FLOOR PLANTES AND FINISHES ANT FRANCE AREAS MAY INCLUDE PLANIES, SAMPLE AND MULLS AND FINISHES ANTERNA ANY INCLUDE PLANIES A SAMPLE WINDOW GLAZING. TERRACE AREAS MAY INCLUDE PLANTERS, ALL LUSTRATIONS REFLECT THE ARCHTER AREA ERAS MAY INCLUDE PLANTERS, ALL LUSTRATIONS REFLECT THE REFLECT THE REFLECT THE ANY END ON TO THA REFLECT THE ARCHTER AREAS AREAS FOR EXAMPLE WINDOW GLAZING. THE REFLECT THE AND FRENKSFOR AND FINISHES ARE FOR AND ON ONT THA REFLECT THE AND FRENKSFOR AND FINISHES ARE FOR AND ON ONT THA REFLECT THE AND FRENKSFOR AND FINISHES AND FRENKSFOR AND FINISHES ARE FOR AND ON ONT THA REFLECT THE AND FRENKSFOR AND FINISHES ARE FOR AND ON ONT THAR REFLECT THE AND FRENKSFOR AND FINISHES ARE FOR AND ON ONT THAR REFLECT THE AND FRENKSFOR AND FINISHES

HILLSIDE WEST CENTRAL LOBBY CONCIERGE



FITNESS GYM WITH YOGA STUDIO, ENTERTAINMENT LOUNGE, MULTI-PURPOSE GAMES ROOM, THEATRE ROOM, MUSIC ROOM, STUDY ROOM & PET GROOMING ROOM ARE JUST AN ELEVATOR RIDE AWAY.

THE DEVELOPER RESERVES THE RIGHT TO MAKE MODIFICATIONS AND CHANGES AND CHANGES AND ENDERDE RECOMPUTED FROM THE OUTSIDE FACE OF EXTERIOR WALLS, THE OUTSIDE FACE OF CORRIDOR AND COMMON WALLS, AND FINISHES, BRANDS, MATERIALS, BUILDING AND LANDSCAPE DESIGN, SPECIFICATIONS, CEILING HEIGHTS, NUMBER OF LOORS, NUMBER OF AUBLS AND FINISHES, BRANDS, MATERIALS, BUILDING AND LANDSCAPE DESIGN, SPECIFICATIONS, CEILING HEIGHTS, NUMBER OF LOORS, NUMBER OF MUNITS, FILE OR SPECIFICATIONS, AND FILOSON, PATTERING AND LOOND AND COMMON WALLS, AND FILOSON, AND FINISHES, ARE YOUNT OF THE AND AND AND AND AND COMMON WALLS, AND FILOSON, AND READES ARE COMPUTED FROM THE OUTSIDE FACE OF EXTERIOR WALLS, AND FILOSON TO THE ASTRACE OF EXTERIOR WALLS, AND FILOSON TO THE ASTRACE OF EXTERIOR WALLS, AND FILOSON THE ASTRACE OF EXTERIOR WALLS, AND FILOSON TO FILOSON THE ASTRACE OF EXTERIOR WALLS, AND FILOSON THE ASTRACE AREAS MANY INCLUDE PLANE SAME SUITE TYPE MAY VARY FROM FLOOR PLANE ON THE ASTRACE AREAS MANY INCLUDE PLANE SAME SUITE TYPE MAY VARY BY FLOOR WINDOW ON THE ASTRACE AREAS MANY INCLUDE PLANE SAME SUITE TYPE MAY VARY BY FLOOR WINDOW ON AND CONTON THE ASTRACE AREAS MANY INCLUDE PLANES, SALLES AND FLOOR PLANE SAND AND INCLUDE PLANES, SALLES AND FLOOR PLANES, AND FINISHES AND FINISHES, AND FINISHES, AND FINISHES, AND FINISHES AND FINISHES, AND FINISHES AND FINISHES AND FILOSON THE ASTRADE AND MULTER AND MULTOR ON THE ASTRADE AND MULTOR ON THE ASTRADE AND MULTOR ON THE ASTRADE AND AND INCLUDE PLANES, SALLES ANS CONTRACT THE ASTRADE AND AND INCLUDE PLANES, AND FINISHES AND FINISHES, AND FINISHES AND FINISHE



VILLAGE CENTRAL (FUTURE PHASE)



THE FUTURE **VILLAGE CENTRAL** WILL BECOME A VIBRANT COMMUNITY HUB WITH A ARRAY OF HIGH-END LIFESTYLE AMENITIES:

- RESTAURANTS
- CAFE
- URBAN MARKET
- SUPER CLUB AMENITIES

ALL ADJACENT TO A 13-ACRE DISTRICT PARK.



THE DEVELOPER RESERVES THE RIGHT TO MAKE MODIFICATIONS AND CHANGES TO FEATURES AND FINISHES, BRANDS, MATERIALS, BUILDING AND LANDSCAPE DESIGN, SPECIFICATIONS, CEILING HEIGHTS, NUMBER OF LOORS, NUMBER OF UNITS, FLOORING PATTERNS AND FLOOR PLANS WITHOUT NOTIFICATION. APPROXIMATE SUITE SIZES ARE COMPUTED FROM THE OUTSIDE FACE OF EXTERIOR WALLS, THE OUTSIDE FACE OF CORRIDOR AND COMMON WALLS, AND THE CONTERNINE OF WALLS ADJACENTTO OTHER STRATA LOTS. APPROXIMATE MEASUREMENTS FOR EXTERIOR BALCONIES AND TERNINE OF WALLS ADJACENTTO OTHER STRATA LOTS. APPROXIMATE MEASUREMENTS FOR EXTERIOR BALCONIES AND TERNINE OF WALLS ADJACENTTO OTHER STRATA LOTS. APPROXIMATE MEASUREMENTS FOR EXTERIOR BALCONIES AND TERNINE OUTSIDE FACE OF EXTERIOR WALLS TO THE OUTSIDE FACE OF PARAPETS. ANY FLOORING PATTERNS SHOWN ON THE PLAN DOES NOT INDICATE THE ACTUAL WOOD OR LAMINATE, TILE OR PAVER, SHAPE, SIZE OR DIRECTION INSTALLED. THE SAME SUITE TYPE MAY VARY FROM FLOOR TO FLOOR ROLF OR PLAN IS A SAMPLE WILLED. THE SAME SUITE TYPE MAY VARY FROM FLOOR TO FLOOR ROLF OR PLAN IS A SAMPLE WILLOW, PANELS, WALLS OR OTHER ARCHITECTIVE, SAND ARCHITECTIVE, SAND