

Contents



1. Size & diversity of BACA Membership (as of 2015)

- > Total membership, by Industry sector [R]
- Overview of main BACA business lines [R]
- Geographic location of members [R]
- Size and Mission type of BACA-operated fleet [R]
- Focus on Business Avaition Fleet / Cargo-Pax Fleet [R]
- Number and type of BACA employees [R,S]
- > Fleet size and segmentation [R,S]
- > Focus on geographic distribution of Charter Brokers [R]

2. Estimated Financial Performance (reported 2014, in EUR €)

Revenues and Pre-Tax Profits [R,S]

3. Aircraft activity (as of 2015)

- Overview of BACA-operated aircraft activity [R]
- Associated Handling, Fuel, Charter Revenue, Fees [R]
- > Focus on Cargo/Pax operations [R,S]
- > Total activity, by country and by airport [R,S]
- Business jet activity, by Charter flights, and aircraft type [R,S]

Key:

R = WINGX Research, S = WINGX Survey

WINGX

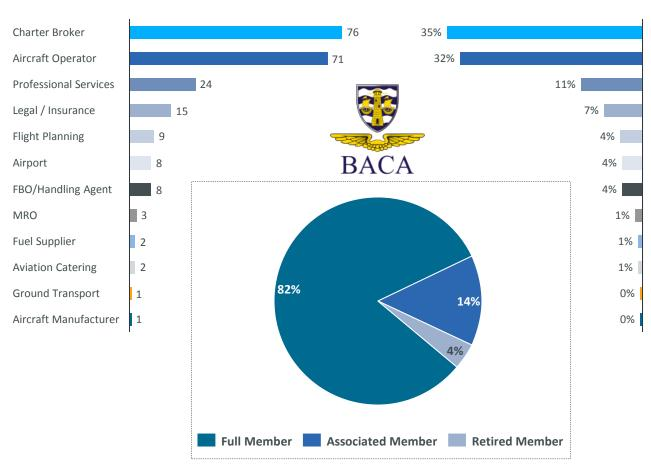
1. | Size and Diversity of BACA Membership

Size and Diversity of BACA Membership [2015]



67% of BACA members are either Charter Brokers or Aircraft Operators. 180 full members.

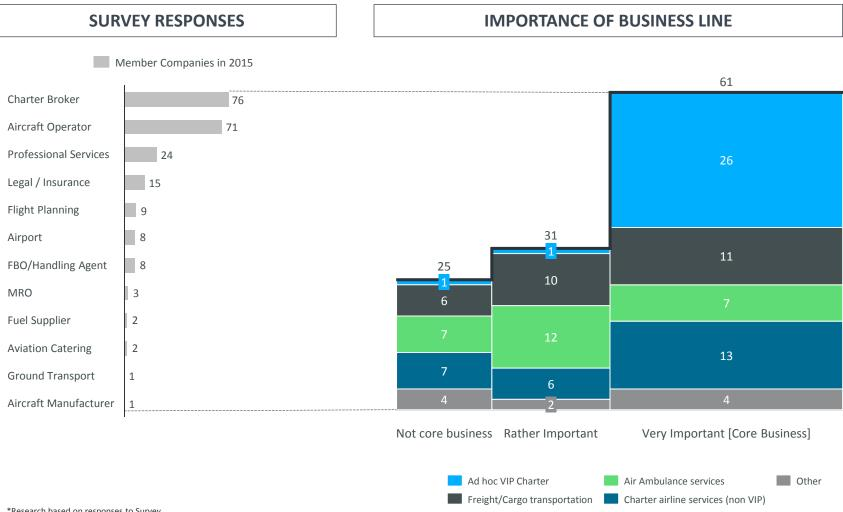
220 MEMBERS



Services Offered by BACA members*



The Survey indicates that Ad Hoc VIP Charter services are considered the most importance business line. Air Ambulance is considered 'important' as well.



^{*}Research based on responses to Survey

³⁰ answers received

Other include "Airline ACMI", "Aircraft Remarking / Sales"

BACA's global footprint - membership by Geography



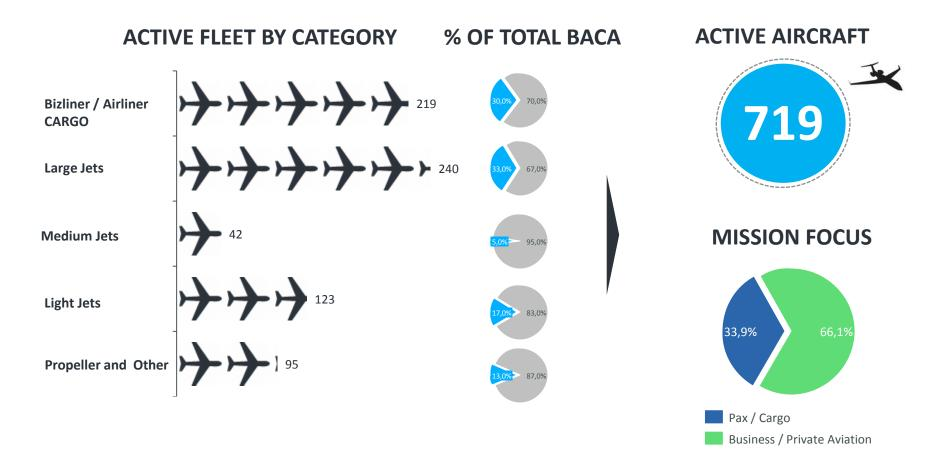
BACA membership is mainly European (and mostly UK and Western Europe), also includes members from North America, Russia, Australia, Turkey, Africa.



Active Fleet (as of October 2015)



BACA members operate a total of 719 aircraft. 34% of these are used for Passenger and Cargo services. The biggest BACA fleet segment is Large Jets, 240 aircraft.



^{*}Mission Focus is based on operated activity in Oct YTD 2015. WINGX research on fleet data is as of 2015.

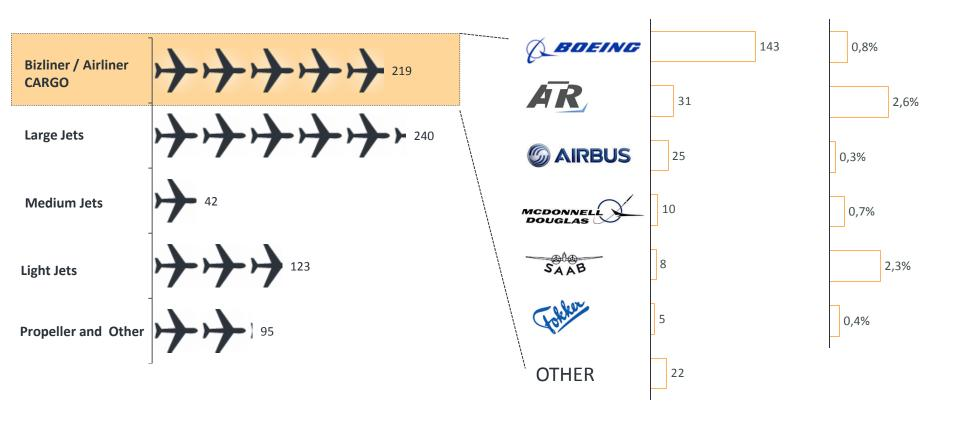
Active Fleet, Focus on CARGO / Passenger Aircraft



Of the 219 aircraft CARGO / Passenger fleet, most are Boeing. There are also 31 ATR and 25 Airbus aircraft. The BACA fleet represents 2.3% of the global SAAB fleet, for example.

ACTIVE FLEET BY CATEGORY

BACA FLEET BY OEM AND % OF TOTAL* OEM



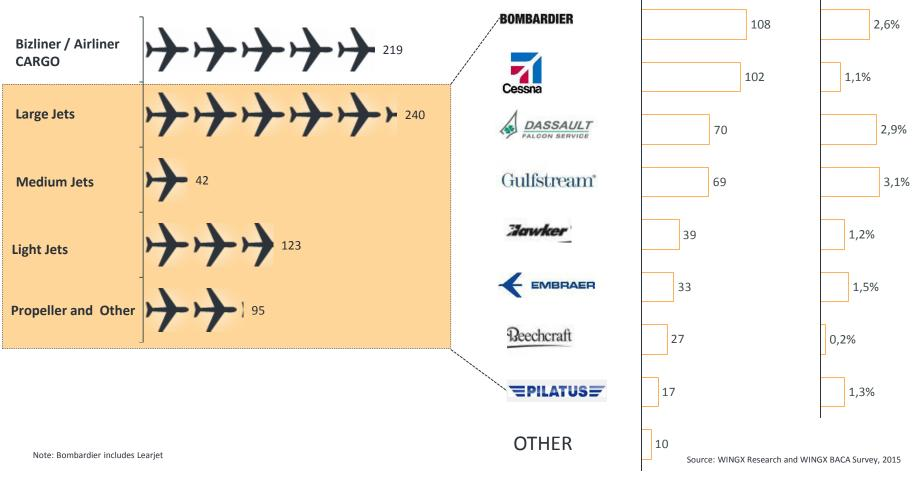
Active Fleet, Focus on Business (incl. Private/General) Aviation



Of the 500 Business Aviation aircraft in the BACA fleet, Bombardier is best represented, numbering 2.6% of the global Bombardier business jet fleet.

ACTIVE FLEET BY CATEGORY

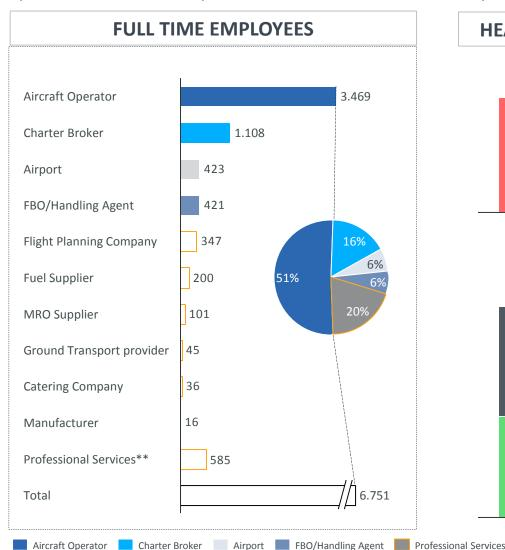
BACA FLEET BY OEM AND % OF TOTAL OEM



BACA membership by # Employees*



There are 6751 employees in the BACA membership companies, mainly from Operators. The largest proportion of member companies are small; these have relatively more part-time employees.





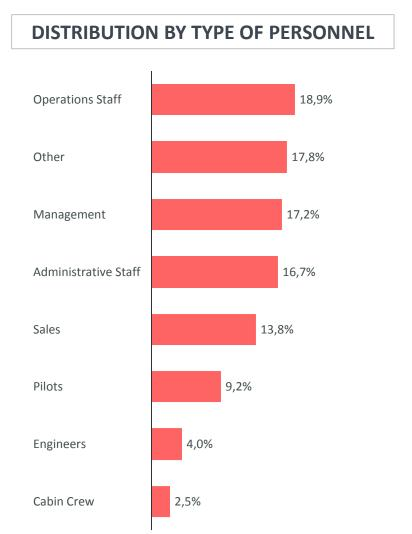
^{*}Research based on full year 2014 records as well as responses to Survey

BACA membership by employee type*



The largest proportion of employees are Operations Staff. Administration comprises about 20%, Pilots and Crew** about 12%.





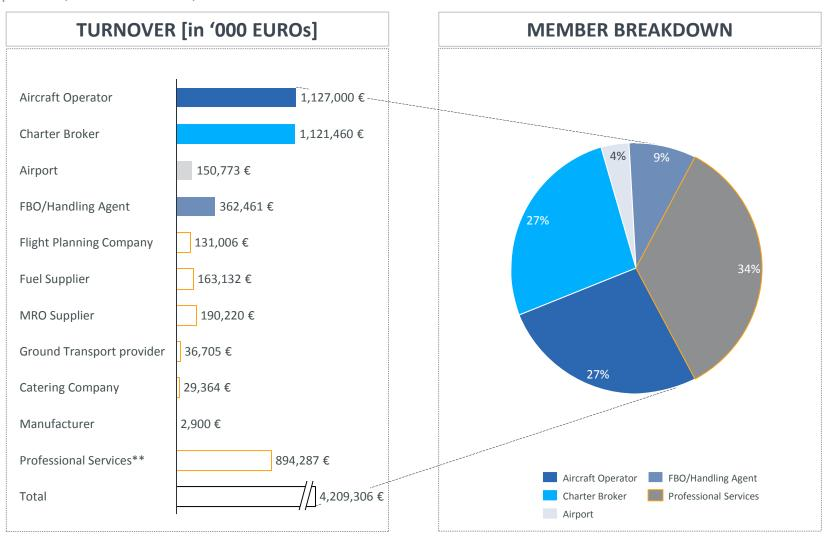
^{*}Research based on full year 2014 records as well as responses to Survey

^{**}Cabin crew appears to be underestimated, but may also have been included by respondents under 'Other'

Estimated Financial Performance: BACA membership by Turnover*



BACA member companies generated* €4.2BN in 2014. The largest share is from Aircraft Operators, Charter Brokers, and then Professional Services.



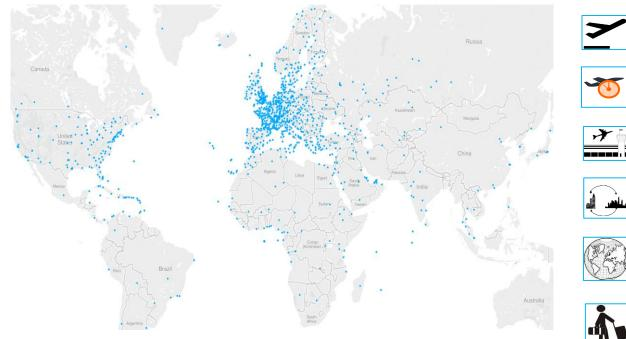
^{*}Research based on full year 2014 records (mainly 'duedil') as well as responses to Survey

^{**}Professional Services includes: Finance, Legal, Insurance, Corporate, Consulting

3. Flight Activity Footprint: **Operator Members: 2015 activity footprint, globally**



In 2015, BACA members have operated 147,000 flights, using 1259 airports, connecting 146 countries and over 25,000 city pairs around the world.





FLIGHTS 146.963



FLIGHT HOURS 220.530



AIRPORTS USED 1.259



25.859 **CITY PAIRS FLOWN**



COUNTRIES SERVED



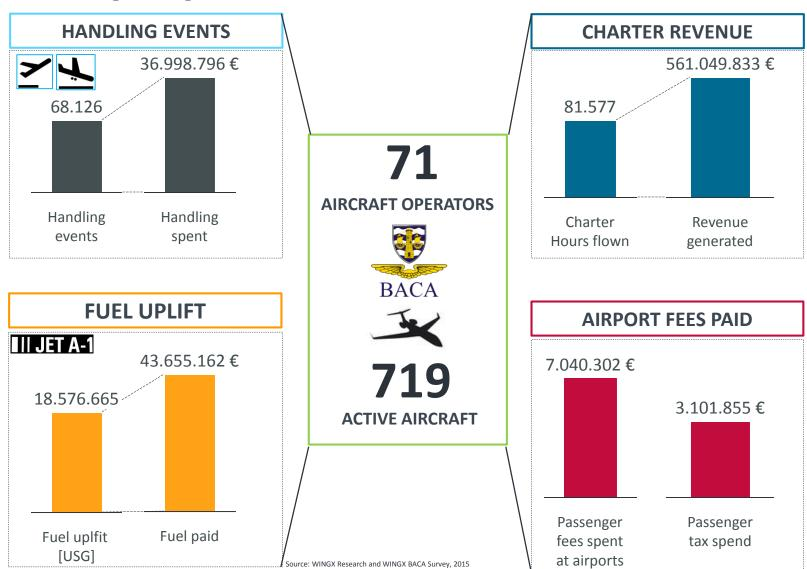
197.053 **PAX TRANSPORTED**

146

Operator Members: 2015 activity footprint, by activity*



71 Operator Members have conducted 68K handling movements, airport fees of €7M, uplift of 18M USG Jet A1, generating an estimated €561M in Charter revenues.



BACA Operators, Cargo/Airliner highlights, and Daily Seasonality



BACA member operators have flown 57,282 sectors in Cargo/Airliner aircraft in 2015, 3949 city pairs. The daily seasonality shadows business aviation, more active during the night.

KEY HIGHLIGHTS

24H OPERATION



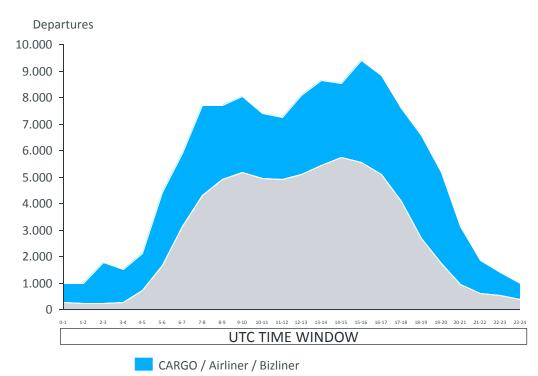
FLIGHTS 57.282

FLIGHT HOURS 99.596

599 **AIRPORTS USED**

3.949 **CITY PAIRS FLOWN**

COUNTRIES SERVED 107



Comparative: Business Aviation

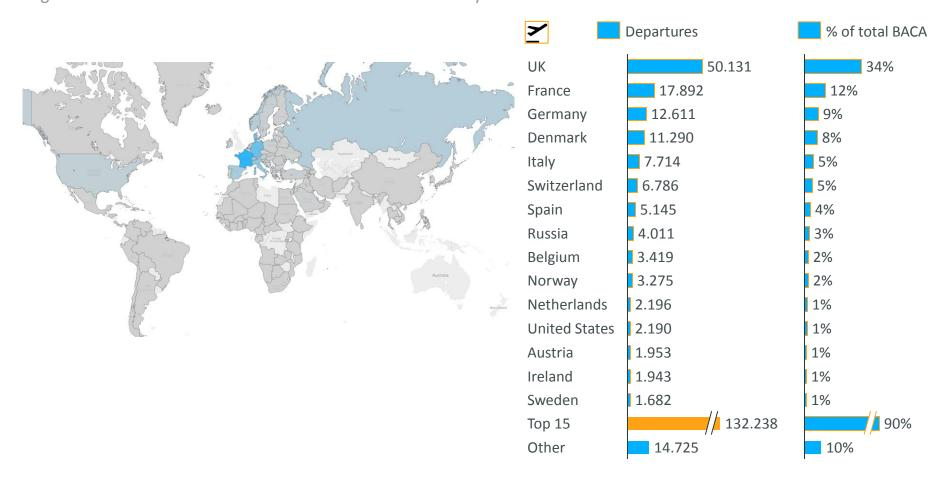
24H ODEDATION

15

Flight activity* footprint – Top Origin Countries



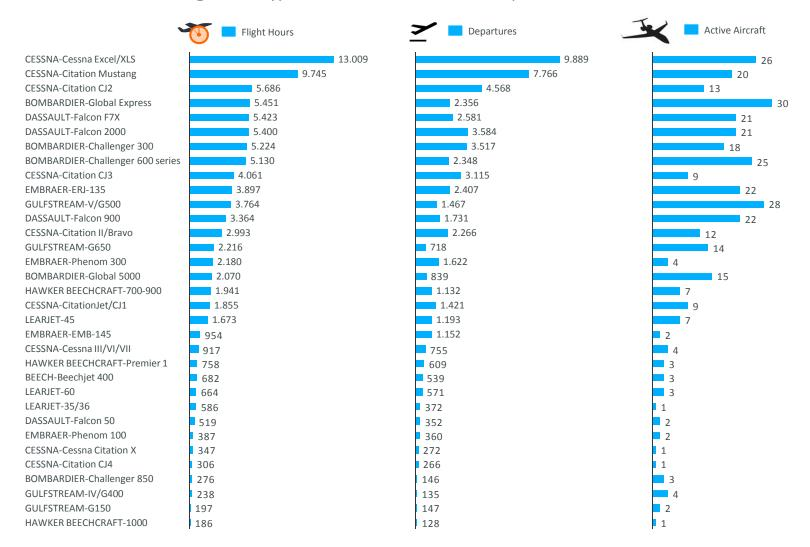
The UK is the operational hub for the largest share of BACA member activity, 34% of all BACA flights 2015. Next busiest countries are France and Germany.



Top Aircraft, BACA operator, business jets only, from Europe



Busiest BACA member operator business jet is the Excel/XLS; 26 active aircraft in 2015, flying 13K sectors. The busiest large cabin type is the Bombardier Global Express.





WINGX ADVANCE GMBH

CONVENTSTR. 8-10 | BUILDING A | 22089 HAMBURG | GERMANY PHONE +49-40-32 84 69 78

E-MAIL OFFICE@WINGX-ADVANCE.COM FOLLOW US ON TWITTER @WINGXBIZAV

WWW.WINGX-ADVANCE.COM

